Effect of Fineness Modulus of Manufactured Sand on Durability Characterstics of Self Compacting Concrete

D.Pavan kumar* C.Sashidhar**

Abstract

Self compacting concrete (SCC) is defined as a flowable concrete highly applicable fr congested reinforced structural elements and high durablity. SCC requires high finer particles to attain liquid flow without any external pressure application. Natural river sand consumption is highly increasing due to rapid growth of construction industry and creating several environmental issues and as alternate to natural sand manufactured sand (MSand) is being used as fine aggregate. This research is mainly concentrated on gradation of fine aggregate to get required durability by examine the effect of different fineness modulus (FM) of MSand (2.5, 2.7 and 2.9) on the durability characterstics of SCC with blending of binding materials as SCC 25FA 10SF; SCC 25FA 10SF and SCC 25FA 5SF 5MK. The test methods adopted to evaluate the durability charcters are water absorption and rapid chloride permeability test after curing periods of 28, 56 and 112 days. Results showed that the durability charcterstic values of SCC with FM value of 2.7 aquired better results than other FM values. Hence, it is concluded that proper gradation of finer and coarser fractions of MSand has to be maintained to attain desired durability charcterstics in SCC at hardened state.

> Copyright © 2017 International Journals of Multidisciplinary Research Academy. All rights reserved.

Author correspondence:

D.Pavan Kumar, Research Scholar, Civil Engineering Department JNTUA, Anantapuramu, INDIA

1. Introduction

Self compacting concrete (SCC) can be called as a fluid concrete as it doesn't requires any external forces to fill the formwork easily designed for heavily congested reinforcement under its own weight [1]. In SCC, the aggregates contribute major share approxiametly 60–70% of the total quantity. Proper choice of aggregates plays a crucial role on the fresh & durability properties of concrete [2]. Aggregate physical characteristics and grading highly influences the flowable charcters like workability, pumpability, bleeding and segregation of fresh concrete in wet stage and durability charcter at hardened stage [5]. The effects of shape and texture of fine aggregate are much more important than the effects of coarse aggregate [4]. In general, the demand of natural river sand is quite high in developing countries to satisfy the rapid infrastructure growth, in this situation developing country like India is facing severe shortage in attaining good quality of natural river sand [5]. For the most part in India, river sand deposits are being washed-out and causing serious threat to environment in shape of ground water, land sliding etc.

As the over consumption of river natural sand led to numerous environmental issues thereby government imposing a ban on the unrestricted use of natural river sand. This has resulted in the shortage and become uneconomical. Hence, an alternative to river sand has become the need of the hour. Several alternatives materials viz. foundary sand, fly ash, limestone powder have already been used as a fractional

Keywords:

Self compacting concrete; Manufactured sand; Fineness modulus; Mechnical properties;

International Journal of Engineering, Science and Mathematics Vol. 6Issue 3, July 2017, ISSN: 2320-0294 Impact Factor: 6.765 Journal Homepage: <u>http://www.ijesm.co.in</u>, Email: ijesmj@gmail.com

replacement of natural river sand in concrete mixes. However, shortage in required quality is the major limitation in some of the above materials. Now a day's, sustainable infrastructural growth demands the alternative material that should satisfy technical prerequisites of fine aggregate as well as it should be available in large quantities. The promotional use of manufactured sand (MSand), which is purpose made fine aggregate produced by crushing and screening, will conserve the natural resources for the sustainable expansion of the concrete in construction industry. By using appropriate impact crushing machinery, it is possible to produce cubical particle shapes with uniform grading, consistently under controlled conditions [6]. Manufactured sands contain high fines content [7,9]. Generally, the fines are composed of rock dust rather than the silts and clays in the case of natural sands. Due to the presence of high fines content, the Msand has a significant influence on the water demand and the workability of the mortar [8, 5].

Properties of concrete can be enhanced and reduction in green house gas (GHG) emissions can be attianed by substituting OPC with flyash, which is a secondary product obtained from thermal power stations [13]. Fly Ash is used as a pozzolana in concrete and can easily used as 15–35 percent substitute for cement in concrete mixes without reduction of strength [14, 15]. Further, fine particles present in M-sand and fly ash with their spherical shape as well as glassy nature, behaves like ball bearing which improves the packing of the concrete and thereby results in reduction of voids [16]. A number of researches have been done on properties of CSC so far. It has been established that qualified concrete with satisfactory strength and durability can successfully be prepared using CS [5].

The resistance to chloride penetration of concrete is significantly increased with the incorporation of finer fly ash particles [24] Such an increase in chloride-ion penetration results from the reduced water-tobinder ratio, the reduced average pore-size of the paste and the improved interfacial zone. The incorporation of fly ash may also enhance the workability of the mixes due to the smooth spherical surfaces of the fine fly ash particles. Hence the use of higher volumes of fly ash in concrete is advantageous in reducing the permeability of concrete due to their filler as well as pozzolanic effects [14]. In the present study, an attempt is made to investigate the chloride permeability resistance characteristics of a few candidate selfcompacting, high-volume fly ash concrete mixes. Further, effect of blending other mineral admixtures like GGBFS silics fume, metakaolin and rice husk ash concrete mixes are also examined.

It is pointed out that manufactured sand is anytime better than river sand. The particle shape is cubical, which is almost closer to rounded river sand. Another issue associated with river sand is that of obtaining required grading with a fineness modulus (FM) of 2.4 to 3.1. Generally FM of 2.2 to 2.6, 2.6 to 2.9 and 2.9 to 3.2 indicates that the sand is fine, medium and coarse confirming to grading zones ranging from IV to I (IS383). It has been verified and found, at various locations across south India, that it has become increasingly difficult to get river sand of consistent quality in terms of grading requirements and limited silt / clay content. In case of manufactured sand with well-designed screening system the required grading and fineness modulus (2.4 to 3.1) can be achieved consistently. It must be noted that properly graded aggregates can improve both fresh, hardened and durability properties of concrete. Owing to the importance of grading of fine aggregates, this investigation is carried out to evaluate the SCC fresh & durability properties using MSand with different values of fineness modulus.

2. Research Method

Our objective was to determine the effect of different values of fineness modulus (2.5, 2.7 and 2.9) of MSand on mechanical properties of SCC. The test methods that were conducted to evaluate the properties are water absorption test and rapid chloride permeability test. Water absorption test was conducted on 100mmx100mmx100mm cubes. The difference between the saturated mass and the oven dried mass expressed as a percentage of the oven dried mass gives the saturated water absorption. According to ASTM C1202 test, a watersaturated, 50 mm thick, 100 mm thick diameter concrete specimen is subjected to a 60 v applied DC voltage for 6 hours using the apparatus and the cells are arranged. In one reservoir is a 3.0% NaC1 solution and in the other reservoir is a 0.3 M NaOH solution. The total charge passed is determined and this is used to rate the concrete

2.1 Materials

Ordinary Portland cement 53 grade corresponding to IS 12269:1987 [29], class F fly ash according to ASTM: C 618, silica fume and metakaolin were used in this research. The chemical and physical properties of cement, fly ash, silica fume and metakaolin are presented in Table 1. Crushed granite stones of size 12.5 mm were used as coarse aggregate. The bulk specific gravity in oven dry condition and water absorption of the coarse aggregate

44

International Journal of Engineering, Science and Mathematics Vol. 6Issue 3, July 2017, ISSN: 2320-0294 Impact Factor: 6.765 Journal Homepage: <u>http://www.ijesm.co.in</u>, Email: ijesmj@gmail.com

were 2.6 and 0.3% respectively. Manufactured sand (MSand) was used as fine aggregate. The bulk specific gravity in oven dry condition and water absorption of MSand were 2.61 and 1% respectively. The gradation of coarse aggregate and fine aggregate were determined by sieve analysis as per IS 383:1970 [30] and presented in the Tables 2 and 3. Polycarboxylate ether based superplasticizer (SP) was used in SCC. The percentage of dry material in SP was 40%.

Particulars	Cement	Class F fly ash	Silica Fume	Metakaolin
Chemical composition				
% Silica(SiO ₂)	19.79	65.6	97.20	52.5
% Alumina(Al ₂ O ₃)	5.67	28.0	0.03	44.6
% Iron Oxide(Fe ₂ O ₃)	4.68	3.0	0.04	0.9
% Lime(CaO)	61.81	1.0	0.37	0.05
% Magnesia(MgO)	0.84	1.0	0.28	0.16
% Sulphur Trioxide (SO ₃)	2.48	0.2	0.04	-
Physical properties				
Specific gravity	3.15	2.13	2.2	2.50
Fineness (m ² /Kg)	311.5	360	16000	11100

Table 1: Chemical and physical properties of cementitious material

Table 2: Sieve Analysis of 12.5 mm coarse aggregate

Sieve Size	Cumulat	Cumulative Percent Passing			
SIEVE SIZE	12.5 mm	IS: 383-1970 Limits			
12.5 mm	99.64	85-100			
10 mm	43.36	0-45			
4.75 mm	6.67	0-10			
2.36 mm	1.4	N/A			

Table 3: Sieve Analysis of Msand with different fineness modulus

Sieve Size	Cumulative Percent Passing					
(mm)	FM – 2.3	FM – 2.5	FM – 2.7	FM – 2.9	FM – 3.1	
4.75	96.00	95.00	93.90	91.96	91.50	
2.36	91.50	87.00	84.50	82.43	77.50	
1.18	82.00	75.00	70.00	64.86	55.00	
0.6	75.00	55.00	50.00	41.87	38.00	
0.3	15.00	27.00	20.00	19.81	20.00	
0.15	12.00	10.00	10.00	7.85	6.00	

2.2 Mix proportions

SCC mixes were prepared with MSand having different fineness of modulus (2.3, 2.5, 2.7, 2.9, 3.1) to evaluate the SCC fresh properties [opt]. As per EFNARC (2002) [31], minimum coarse aggregate content of 28% was maintained for all the mixes. Keeping in view of the savings in cost and various global polluting effects, fresh, mechanical and durability properties of SCC, the replacement level of class F fly ash was kept at 25% as per IS 456:2000 [32] for all mixes and 10% silica fume, 10% metakaolin and 10% (5%silica fuma+5%metakaolin). Keeping in view of the moderate fines and all SCC properties, watercementitious ratio (w/cm) by weight was kept at 0.36 for all mixes. SCC mixes have been designated as SCC_FM2.3, SCC_FM2.5, SCC_FM2.7, SCC_FM2.9 and SCC_FM3.1 respectively for various FM values of 2.3, 2.5, 2.7, 2.9 and 3.1. Mix proportions of all SCC mixes (SCC 25FA 10SF; SCC 25FA 10SF and SCC_25FA_5SF_5MK) Table are remain same and presented in 4.

Mix	w/cm	Binder kg/m3	Cement kg/m ³	Fly ash kg/m ³	Silica fume kg/m ³	Metakaolin kg/m ³	Water l/m³	12 mm kg/m ³	Msand kg/m ³	SP I/m³
SCC_25FA_ 10SF	0.36	496	322.40	124	49.60	-	179	722	863	4.45
SCC_25FA_ 10MK	0.36	496	322.40	124	-	49.60	179	722	863	4.45
SCC_25FA_ 5SF_5MK	0.36	496	322.40	124	24.80	24.80	179	722	863	4.45

Table 4: SCC mix proportions	Table 4:	SCC mix	proportions
------------------------------	----------	---------	-------------

2.3 Testing of SCC

As per EFNARC [16], test methods such as slump flow, T_{50cm} Slump flow, V-funnel, L-box and U-box were carried out to assess the fresh properties of SCC. Slump flow test is conducted to determine the spread of the SCC. $T_{50 cm}$ is measured to indicate the viscosity of the SCC. V-Funnel time is measured to indicate the viscosity of the SCC. V-Funnel time jability of SCC. The successful SCC mixes are further used to evaluate the durability charcterstics as in the below mentioned format.

Saturated water absorption test was conducted on 100mmx100mmx100mm cubes at the age of 28, 56 and 112 days. The specimens were weighed before drying in a hot air oven at 1050°C. The drying process was continued, until the difference in mass between two successive measurements at a 24 hour interval closely agreed. The dried specimens were cooled at room temperature and then immersed in water. The specimens were taken out at regular intervals of time, surface dried and weighed. The difference between the saturated mass and the oven dried mass expressed as a percentage of the oven dried mass gives the saturated water absorption.

The specimens were fit in the chamber with the required brass as well as rubber oaring. The record time is set as 30 minutes and also the log time as 6 hours and 30 minutes and the current of 60V is passed continuously. The data logger records the readings of corresponding cells at the every record time with its initial readings. At the end of log time, the system halts after taking the final reading. Average current flowing through one cell is calculated by,

I = 900 * 2 * I Cummulative coulombs.

3. Results and Analysis

SCC fresh properties i.e., slump flow, $T_{50 \text{ cm}}$, V-Funnel time,Lbox ratio (h_2/h_1) and U Box in mm are presented in the Table 5 for all the mixes. Among the following mixes only the succesful mixes i.e.

46

International Journal of Engineering, Science and Mathematics Vol. 6Issue 3, July 2017, ISSN: 2320-0294 Impact Factor: 6.765 Journal Homepage: <u>http://www.ijesm.co.in</u>, Email: ijesmj@gmail.com

SCC_FM 2.5, SCC_FM 2.7 and SCC_FM 2.9 are considered for evaluation of hardened properties such as compressive strength and split tensile strength. The strength properties obtained after conducting test by using compression testing machine are presented in the Table 6, compression strength values and Table 7, Split Tensile Strength values for the curing periods of 7, 28 and 90 days.

Table 5: Fresh Properties of SCC mixes

	Міх Туре	Slump Flow (mm)	T _{50cm} (sec)	V-funnel Time (sec)	L-box Ratio (h ₂ /h ₁)	U-Box (mm)
н	SCC_FM2.3	520	7.86	17.22	0.71	33.40
100	SCC_FM2.5	610	6.54	12.38	0.81	16.30
SCC_25FA_10SF	SCC_FM2.7	660	4.04	9.18	0.90	9.80
25	SCC_FM2.9	630	6.28	11.26	0.83	11.20
sco	SCC_FM3.1	525	7.26	15.24	0.75	31.30
	SCC_FM2.3	530	6.34	16.32	0.74	32.10
	SCC_FM2.5	620	5.56	10.64	0.84	13.30
C_25FA_ 10MK	SCC_FM2.7	675	3.56	8.14	0.95	8.40
scc_	SCC_FM2.9	650	4.46	9.18	0.86	10.10
S	SCC_FM3.1	540	6.24	14.14	0.78	30.80
	SCC_FM2.3	535	5.46	14.27	0.75	31.60
₹ [_] ¥	SCC_FM2.5	660	4.78	9.28	0.86	11.50
25FA 5MK	SCC_FM2.7	695	2.64	6.48	0.98	5.20
SCC_25FA 5SF_5MK	SCC_FM2.9	665	3.82	8.09	0.92	7.40
S .	SCC_FM3.1	555	5.12	12.38	0.80	30.10
	tance criteria as er EFNARC	650-800	3-5	6-12	0.80-1.00	0-30

From the Table 5, it is observed that the mixes with finer & coarser grading value as SCC_FM2.3 & SCC_FM 3.1 for all mixes i.e., SCC_25FA_10SF; SCC_25FA_10SF and SCC_25FA_5SF_5MK can be categorized as a failure mix as the fresh properties of this mixes were not meeting SCC acceptance criteria. It is mainly due to increased finer fraction of MSand at the lower fineness modulus (2.3). This finer fraction of MSand has larger specific area which demands more water and paste. The angular shape of finer particles also increases the plastic viscosity that affect the workability of SCC. SCC_FM3.1 mix also can be categorized as a failure mix mainly due to increased coarser fraction of MSand at the higher FM (3.1). This coarser fraction contains more angular shape and causes increased the yield stress that affect the workability of SCC. From the results, it is clearly observed that from 2.3 to 2.7 FM values, possessing proper gradation of finer and coarser fractions in MSand to obtain adequate SCC fresh properties.

	Water Absorption(%)			
Міх Туре		28 days 56 day		112 days
	SCC_FM2.5	2.84	2.54	2.29
SCC_25FA_10SF	SCC_FM2.7	2.78	2.47	2.18
	SCC_FM2.9	2.81	2.52	2.23
	SCC_FM2.5	2.79	2.48	2.21
SCC_25FA_ 10MK	SCC_FM2.7	2.72	2.40	2.09
	SCC_FM2.9	2.77	2.43	2.13
	SCC_FM2.5	2.73	2.39	2.17
SCC_25FA_5SF_5MK	SCC_FM2.7	2.64	2.31	1.96
	SCC_FM2.9	2.71	2.34	2.13

Table 6: water absorption (%) of SCC mixes

From the table 6, it is observed that the mixes SCC_25FA_10SF; SCC_25FA_10SF and SCC_25FA_5SF_5MK prepared with MSand of fineness modulus 2.7 given better resistance to water absorption results compared with the other two fineness modulus i.e. SCC_FM2.5 and SCC_FM2.9. Apart from the fineness modulus blending of binding material also influenced the water absorption characteristics marginally among the three mixes i.e. SCC_25FA_10SF; SCC_25FA_10SF and SCC_25FA_5SF_5MK. For all the curing periods 28, 56, 112 days respectively. The above values are depicted in Fig 1, 2 & 3.

Nin Trac		RCPT (Coulombs)				
Μίχ Τγρ	e	28 days 56 days 112 d		112 days		
	SCC_FM2.5	1247	1018	828		
SCC_25FA_10SF	SCC_FM2.7	1238	1011	816		
	SCC_FM2.9	1244	1014	819		
SCC_25FA_ 10MK	SCC_FM2.5	1239	1008	814		
	SCC_FM2.7	1231	1001	806		
	SCC_FM2.9	1236	1006	809		
SCC_25FA_	SCC_FM2.5	1229	988	808		
5SF_5MK	SCC_FM2.7	1219	987	791		
	SCC_FM2.9	1227	995	803		

Table 7: RCPT Values of SCC mixes

From the table 7, it is observed that the mixes SCC_25FA_10SF; SCC_25FA_10SF and SCC_25FA_5SF_5MK prepared with MSand of fineness modulus 2.7 given good resistance to permeability character compared with the other two fineness modulus i.e. SCC_FM2.5 and SCC_FM2.9. Apart from the fineness modulus blending of binding material also influenced the Permeability characteristics marginally among the three mixes i.e. SCC_25FA_10SF; SCC_25FA_10SF & SCC_25FA_5SF_5MK. For all the curing periods 7, 28, 90 days respectively. The above values are depicted in Fig 4, 5 & 6.

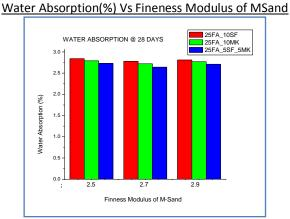


Fig 1. Water Absorption(%)@ 28days

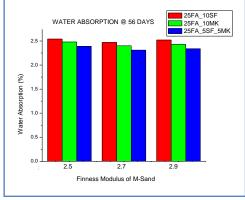


Fig 2. Water Absorption(%)@ 56 days

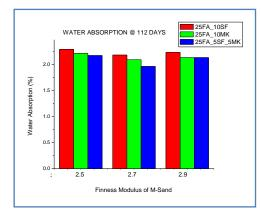


Fig 3. Water Absorption(%)@ 112 days

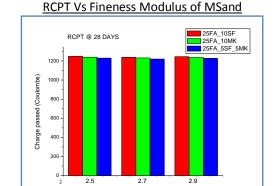


Fig 4. RCPT @ 28 days

Finness Modulus of M-Sand

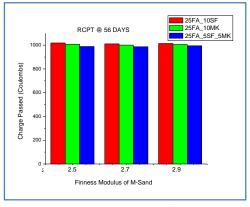


Fig 5. RCPT @ 56 days

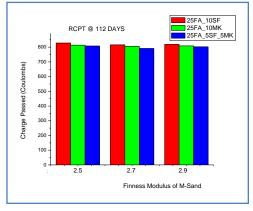


Fig 6. RCPT @ 112 days

4. Conclusions

Based on the results of this experimental investigation, the following conclusions can be drawn:

- 1. The mix SCC_FM2.3 got failed at fineness modulus of 2.3 as it contains finer fraction which increases the plastic viscosity.
- 2. The mix SCC_FM3.1 got failed at fineness modulus of 3.1 as it contains coarser fraction which increases the yield stress.
- Three mixes SCC_FM2.5, SCC_FM2.7 and SCC_FM2.9 are categorized as successful SCC mixes as they met SCC acceptance criteria and used for evaluation of durability charcterstics i.e. water absorption and RCPT.
- 4. Out of these three successful mixes, the performance of SCC_FM2.7 was observed to be much better than the other two mixes SCC_FM2.5 and SCC_FM2.9 in durability properties.
- 5. Hence, it is revealed that proper gradation of finer and coarser fractions of MSand has to be maintained to obtain adequate SCC fresh and mechanical properties.

References

- [1] ACI 237 R. Self-consolidating concrete. American Concrete Institute; 2007.
- [2] AIB005 1 7/01 "Quality Aggregates and Manufactured Sand for Concrete", Report by Metso Minerals Limited, Matamata, New Zealand.
- [3] Alexander M, Mindess S. Aggregates in concrete. New York: Taylor and Francis; 2005.
- [4] AS 1141.11 "Methods for sampling and testing aggregates Particle size distribution by sieving", 1996.
- [5] Brameshuber W, Uebachs S. Practical experience with the application of self-compacting concrete in Germany. In: Proc of 2nd Int Symp on self-compacting concrete, Tokyo, Japan, October 2001, COMS Engineering, Japan. p. 687–96.
- [6] Bharathi Ganesh, Sharada Bai H, Nagendra R, " Strength and durability study on triple blend self compacting concrete with manufactured sand and pond ash as fine aggregates", Bulletin of ACCE(I), Vol 14, No 3,pp 29-41,December 2015.
- [7] CCAA T 60, Guide to the specification and use of manufactured sand in concrete, Cement concrete aggregate Australia, ISBN 978 1 877023 25 5, pp. 1-15.
- [8] Centing M, Jonsson U, Nilsson H, Tuutti K, Widenbrant K. Site applications of self-compacting and pigmented concrete. Proc Int. Conf. on innovations and developments in concrete materials and construction, Dundee, September. London: Thomas Telford; 2002. p. 465–72.
- [9] Dilek U, Leming ML. Effects of manufactured sand characteristics on water demand of mortar and concrete. In: Proceedings of Transportation Research Board 85th annual meeting. Washington (DC): Transportation Research Board; 2006.
- [10] EFNARC. The European guidelines for self-compacting concrete: specification, production and use; 2005.
- [11] G.C. Cho, J.S. Dodds, J.C. Santamarina, Particle shape effects on packing density, stiffness and strength — natural and crushed sands, ASCE Journal of Geotechnical and Geoenvironmental Engineering 132 (5) (2006) 591–602.
- [12] Goldsworthy, S.: Manufactured Sands in Portland Cement Concrete The New Zealand Experience.
- [13] Gonçalves JP, Tavares LM, Toledo Filho RD, Fairbairn EMR, Cunha ER. Comparison of natural and manufactured fine aggregates in cement mortars. Cem Concr Res 2007; 37(6):924–32.
- [14] Kubo M, Nakano M, Aoki H, Sugano S, Ouchi M. The quality control method of self-compacting concrete using testing apparatus for self-compactability evaluation. In: Proc of 2nd Int Symp on selfcompacting concrete, Tokyo, Japan, October 2001, COMS Engineering, Japan. p. 555–64.
- [15] M.F. Kaplan, Flexural and compressive strength of concrete as affected by the properties of coarse aggregates, American Concrete Institute 55 (1959) 1193–1208.

- [16] Nanthagopalan P, Santhanam M. A new empirical test method for the optimisation of viscosity modifying agent dosage in self-compacting concrete. Mater Struct 2010;43(1–2):203–12.
- [17] Nawa T, Izumi T, Edamatsu Y. State of the art report on materials and design of self-compacting concrete. In: Proc on international workshop on self-compacting concrete, Kochi University of Technology, Japan, August 1998. p. 160–90.
- [18] Okamura H, Ozawa K. Mix design for self-compacting concrete. Concr Lib JSCE 1995;25:107–20.
- [19] Ouchi M, Sada-aki N, Osterberg T, Hallberg S-E, Lwin M. Applications of self-compacting concrete in Japan, Europe and the United States US Federal Highway Administration Office of Bridge Technology, 2003, ISHPC. Available from: http://www.fhwa.dot.gov/bridge/scc.pdf.
- [20] P A Ganeshwaran, P Suji," Behavioral studies on potential aspects of self compacting concrete with M-sand and Fly Ash", International Journal of Emerging Technology and Advanced Engineering, ISSN 2250-2459, Volume 3, Issue 11, November 2013, pp 192-197.
- [21] P. Quiroga, D. Fowler, The effects of aggregates characteristics on the performance of portland cement concrete, International Center for Aggregates Research 104-1F (2004) 358.
- [22] Prakash Nanthagopalan, Manu Santhanam Fresh and hardened properties of self-compacting concrete produced with manufactured sand, Cement & Concrete Composites, vol 33., 2011, p.p 353-358
- [23] Praveen Kumar K, Radhakrishna," Strength and workability of cement mortar with manufactured sand", International Journal of Research in Engineering and Technology, Vol 4(Special issue 01), pp 186-189, February 2015.
- [24] Stanish, P.E. Hooten,R.D. and Thomas, M.D.A.(1997) "Testing of chloride penetration of concrete: A Literature Review(FHWA Contract DTFH61-97R-00022: Pridiction of chloride penetration in concrete", Toronto ON Canada: University of Toronto, Department of Civil Engg Engineering.
- [25] Santhanam M, Subramanian S. Current developments in s elf-compacting concrete. Ind Concr J 2004;78(6):11–22.
- [26] Shadle R, Somerville S. The benefits of utilizing flay ash in producing self-consolidation concrete (SCC). In: Proc of the 1st North American Conf on the design and use of self-consolidating concrete, Centre for Advanced Cement Based Materials, North Western University, Chicago, November 2002. p. 235–41.
- [27] Westerholm M, Langerblad B, Silfwerbrand J, Forssberg E. Influence of fine aggregate characteristics on the rheological properties of mortars. Cem Concr Compos 2007;30(4):274–82.
- [28] Wigum, B. J (2010): Classification and Particle Properties of Fine Aggregates (< 63µ)
- [29] Wigum, B.J., Danielsen, S.W., (Editors), Hotvedt, O. & Pedersen, B., (2009): Production and Utilisation of Manufactured Sand. COINProject report 12 2009.